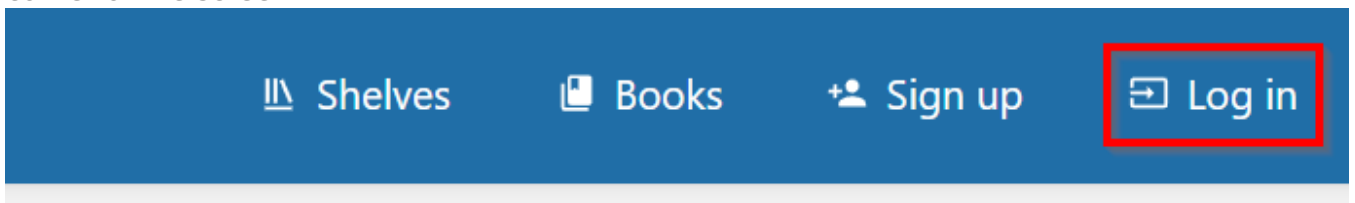


Logging in to the Tech Help Website

If it is your first time logging in, sign up for an account by [following the steps found here](#).

Logging in

1. If you already have signed up for an account click the Log In button in the upper right corner of the screen.



2. Click Login With Google.

Log In



[Don't have an account?](#)

3. Sign in using your full @slusd.us

Sign in

to continue to [SLUSD Tech Help](#)

Email or phone

username@slusd.us

[Forgot email?](#)

To continue, Google will share your name, email address, language preference, and profile picture with SLUSD Tech Help.

Create account

Next

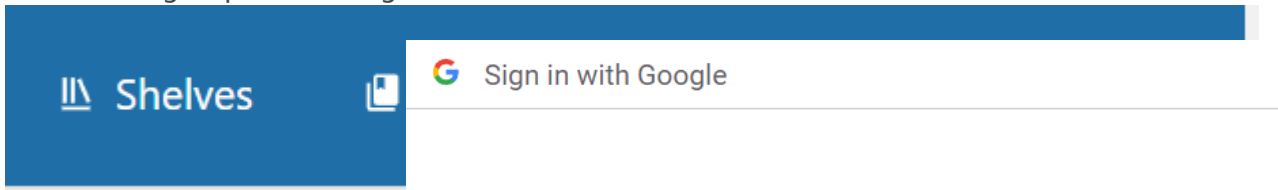
4. You are now be logged in!

If you are having trouble logging in please double-check you are signed in with your @slusd.us google account. Other accounts that end in @gmail.com, @yahoo.com or other websites will not work

Signing up for an account

From the main techhelp.slusd.us website click Sign Up in the upper right-hand corner.

1. Click the Sign up With Google button




2. Sign in using your full @slusd.us

Sign in

to continue to [SLUSD Tech Help](#)

Email or phone

@slusd.us

[Forgot email?](#)

To continue, Google will share your name, email address, language preference, and profile picture with SLUSD Tech Help.

[Create account](#)

[Next](#)

If you are having trouble logging in please double-check you are signed in with your @slusd.us google account. Other accounts that end in @gmail.com, @yahoo.com or other websites will not work



Authorization Error

Error 403: org_internal

This client is restricted to users within its organization.

Request Details



Revision #6

Created 30 March 2022 15:48:45 by David Mellons

Updated 1 August 2022 18:02:16 by David Mellons