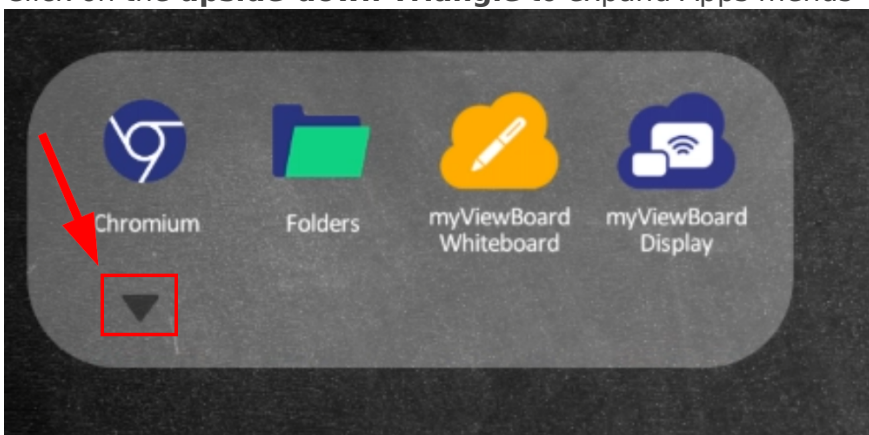


How to AirMirror from Macbook


How to AirMirror from Macbook

<https://www.youtube.com/embed/do86Ou-7Ljg>

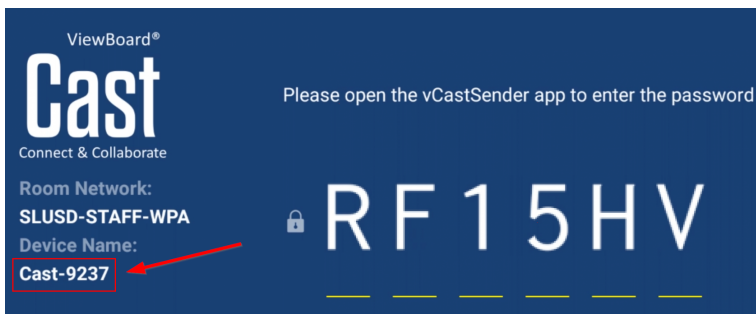
1. Click on the **upside-down Triangle** to expand Apps menus



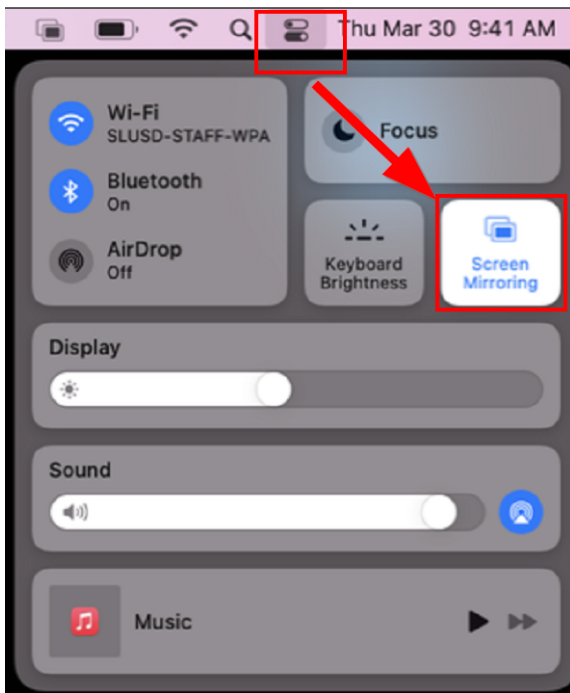
2. Scroll Down to **vCastReceiver** and tap to open



3. Note the **Device Name**



4. On your Mac (**make sure it is on SLUSD-STAFF or SLUSD-STAFF-WPA Network**)
5. Click **Control Center** in the menu bar, click the **Screen Mirroring** icon,



6. Select the **device name** noted in step 3, enter **AirPlay Password** that is displayed on the Viewsonic board

Revision #3

Created 30 March 2023 16:29:15 by Long Vo

Updated 12 April 2023 14:01:44 by Long Vo